

ANNUAL REPORT

TABLE OF CONTENTS

I	Mission and Vision Statement	3
II	Chief's Report	4
III	Board of Trustees	5
IV	Organizational Chart	6
V	Fire District Personnel	7
VI	Emergency Responses	8
VII	Emergency Medical Services (EMS)	12
VIII	Fire Suppression	16
IX	Stations	20
Х	Training	26
XI	Fire Prevention	30
XII	Public Events	33
XIII	District Highlights	35





Our Mission

The mission of the Miami Valley Fire District is to protect life, property and serve the citizens of our fire district to its fullest. This is administered through fire suppression, prevention, inspection, investigation, emergency medical services, rescue operations, special operations, emergency management and, the effective training and administration of these disciplines.

We focus on strategic planning in order to determine proper service delivery levels based upon district personnel, equipment, and fiscal resources. We proudly serve our citizens and surrounding jurisdictions by striving to provide the highest quality fire & EMS services available and do so with the utmost regard for safety, ethics, professionalism, and compassion.





On behalf of the Miami Valley Fire District, I am pleased to present the 2022 annual report for the district and hope that you find the information useful. The Miami Valley Fire District had a very active year in 2022, with many exciting changes that will guide the district into the future. This report highlights the operations, activities, and accomplishments achieved over the past year.

Following my appointment as Fire Chief in February 2022, it has been my honor to lead this organization as it continues to grow and develop. The district staff continue to face challenges head on and innovate new ways to deliver the exceptional fire and emergency medical services that the citizens of Miamisburg and Miami Township deserve and expect. The district serves a very important role in the community as you will see throughout this report.

In 2022, the district responded to 10,316 calls for service. This is the highest annual call volume since the formation of the district in 2012. These calls for service covered a large variety of call types and the district firefighters and paramedics responded to each with distinction and honor. One of the most important accomplishments that the district achieved was the approval of an 11-mill operating levy in November. The newly approved levy will allow the fire district to continue to provide outstanding services to our citizens for many years to come.

I want to thank the citizens of both the City of Miamisburg and Miami Township, the Fire District Board of Trustees, the Fire District firefighter/paramedics, and everyone else that made 2022 a year to remember for Miami Valley Fire District.

I am very proud of our dedicated staff and look forward to the exciting changes that are coming in 2023 for the Miami Valley Fire District.

Respectfully.

T. Brandon Barnett

Fire Chief



Board of Trustees

President John Stalder Trustee Terry Posey Trustee Ann Lisa Allen Trustee Greg Bell Trustee Frank Fritsch



Operational Oversite Committee







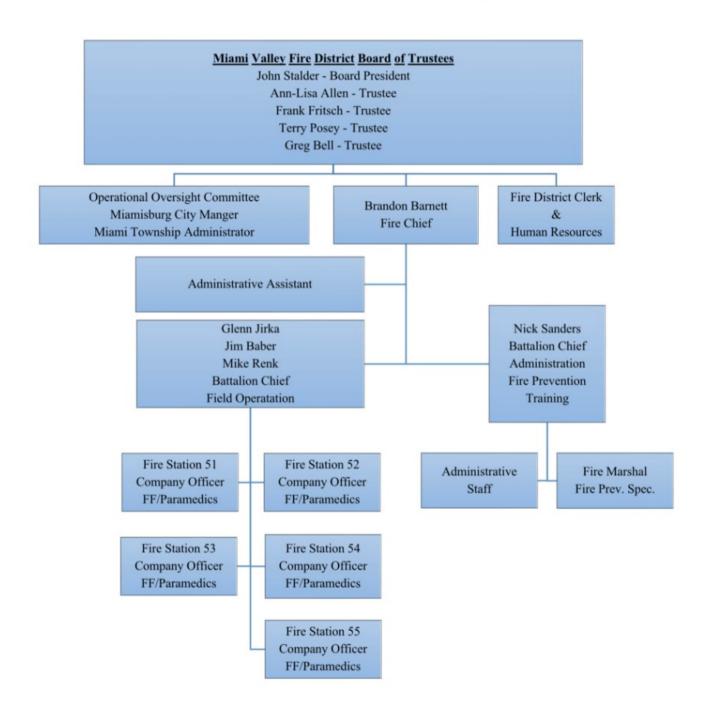
Township Administrator Chris Snyder



Miami Valley Fire District



ORGANIZATIONAL CHART



Fire Chief: Brandon Barnett

Administrative Battalion Chief: Nick Sanders

Fire Marshal: Bob Pugh

Prevention Specialist: Chris Amsler

Administrative Assistant: Ransae Lindamood-Hall

A Shift

Glenn Jirka

Station 52

Battalion Chief

B Shift

Battalion Chief

Jim Baber

Station 52

Lt Mike Krapf FF/PM Elizabeth Zink FF/PM Ben McNeely FF/PM Chad Hewitt FF/PM Josh Stubblefield

Station 53

Lt Brad Herr FF/PM Dave Martin FF/PM Josh Astor FF/PM John Glidden FF/EMT Seth Carpenter

Station 54

Lt Brady Creech FF/PM Brent Ray FF/PM Brian Scott FF/PM Lincoln Weizman

Station 55

Lt Brian Gedart FF/PM Kyle Steward FF/PM Adam Arnett FF/PM Josh Haney FF/PM Ryan Garver Lt Tim Shafer FF/PM Lucas Shupert FF/PM Jerrod Widener FF/PM Brad Niehaus FF/PM Erika Dafler

Station 53

Lt Trent Shroyer FF/PM Nathan Bolling FF/PM Matt Retino FF/PM Jeff Tracy FF/EMT Anthony Asencio

Station 54

Lt Steve Swoll FF/PM Jack Ikerd FF/PM Shawn Cline FF/PM Ryan Moore FF/PM Matt Clark

Station 55

Lt Jordan Samson FF/PM Dylan Gibson FF/PM Ryne Pugh FF/PM TJ Gilvin



C Shift

Battalion Chief

Mike Renk

Station 52

Lt Toby Borger FF/PM Robert Emmer-Lovell FF/PM Alexis Kring FF/PM Dan Evans FF/PM Amanda Dey

Station 53

Lt Ray Eaton FF/PM Justin Seagraves FF/PM Brandon Abney FF/PM Jacob Warner FF/PM Alex Huels

Station 54

Lt Brett Beach FF/PM Doug Gilmore FF/PM Jarred Erisman FF/PM Bob Spirk FF/PM Kyle Rosborough

Station 55

Lt Neil Risner FF/PM Aaron Zink FF/PM Chad Brown FF/PM Jason Chesser FF/EMT Emma Brown



EMERGENCY RESPONSES

In 2022, the Miami Valley Fire District responded to a total of 10,316 calls. Emergency responses include EMS Calls, Fires, Auto Accidents, Service Calls, etc. This is the highest total call volume since the formation of the district.

The Miami Valley Fire District is the second busiest fire department in Montgomery County.





MONTH	INCIDENTS
January	913
February	688
March	795
April	785
May	836
June	894
July	924
August	914
September	763
October	868
November	909
December	1027





HOURS	NUMBER OF CALLS	HOURS	NUMBER OF CALLS
00:00 - 00:59	296	12:00 - 12:59	611
01:00 - 01:59	256	13:00 - 13:59	620
02:00 - 02:59	242	14:00 - 14:59	596
03:00 - 03:59	209	15:00 - 15:59	602
04:00 - 04:59	232	16:00 - 16:59	563
05:00 - 05:59	216	17:00 - 17:59	599
06:00 - 06:59	248	18:00 - 18:59	545
07:00 - 07:59	257	19:00 - 19:59	523
08:00 - 08:59	428	20:00 - 20:59	483
09:00 - 09:59	506	21:00 - 21:59	407
10:00 - 10:59	521	22:00 - 22:59	388
11:00 - 11:59	562	23:00 - 23:59	316



	CALLS FOR SERVICE BY YEAR AND MONTHS													
	Jan	Feb	Mar	Apr	Мау	Jun	Jul	Aug	Sep	Oct	Nov	Dec	Total	% +/-
2012						439	645	609	525	580	578	767	4143	
2013	596	499	583	566	594	591	562	653	604	607	639	603	7097	71.30%
2014	758	600	641	660	625	661	628	639	625	624	593	708	7762	9.37%
2015	673	632	668	633	693	778	669	678	648	655	671	742	8140	4.87%
2016	647	607	669	703	718	699	722	695	690	688	612	749	8199	0.72%
2017	748	681	707	716	656	702	721	712	747	647	715	742	8494	3.60%
2018	794	654	684	647	739	755	685	761	669	699	653	715	8455	-0.46%
2019	727	704	727	741	771	755	754	785	783	789	733	768	9037	6.88%
2020	763	742	753	625	732	814	796	794	746	849	853	806	9273	2.61%
2021	838	725	783	817	908	791	831	912	856	806	802	896	9965	7.46%
2022	913	688	795	785	836	894	924	914	763	868	909	1027	10316	3.52%

Units	Responses	
Engine 51	0	
Engine 52	1708	
Engine 53	1054	
Ladder 54	1104	*includes E54
Engine 55	993	
Battalion	1018	
Medic 51	1	
Medic 52	2711	
Medic 53	1699	
Medic 54	2196	
Medic 55	2056	
Brush 53	11	
Boat 53	5	
Gator 53	1	*incomplete

Station	Total	Rank
51	1	5
52	3470	1
53	2037	4
54	2595	2
55	2184	3
Mutual aid handled	25	
Shift Call Volume		
А	3514	1
В	3427	2
С	3371	3



EMERGENCY MEDICAL SERVICES







Emergency Medical Services

The Miami Valley Fire District provides Advanced Life Support (ALS) from personnel certified by the Ohio Department of Public Safety and governed by the Greater Miami Valley EMS Council. This service is administered through the use of first response ALS medical units.

Personnel hold certifications of Emergency Medical Technician Basic (EMT-B) or Emergency Medical Technician Paramedic (EMT-P). The re-certification of the membership is administered pursuant to Ohio Department of Public Safety recertification requirements.

Requests for fire and emergency medical assistance are channeled through the Regional Dispatch Center. Following standardized "Emergency Medical Dispatch" protocols, fire and emergency medical units are dispatched to EMS incidents.



COMPLAINT REPORTED BY DISPATCH	# INCIDENTS
Abdominal Pain/Problems	226
Allergic Reaction/Stings	36
Animal Bite	8
Assault	67
Automated Crash Notification	12
Back Pain (Non-Traumatic)	122
Breathing Problem	743
Burns/Explosion	7
Carbon Monoxide/Hazmat/Inhalation/CBRN	1
Cardiac Arrest/Death	103
Chest Pain (Non-Traumatic)	489
Choking	20
Convulsions/Seizure	199
Diabetic Problem	135
Drowning/Diving/SCUBA Accident	2
Eye Problem/Injury	7
Falls	1061
Fire	7
Headache	34
Healthcare Professional/Admission	6
Heart Problems/AICD	48
Heat/Cold Exposure	10
Hemorrhage/Laceration	122
Industrial Accident/Inaccessible Incident/Other Entrapments (Non-Vehicle)	2
Medical Alarm	32
No Other Appropriate Choice	90
Overdose/Poisoning/Ingestion	158
Pregnancy/Childbirth/Miscarriage	27
Psychiatric Problem/Abnormal Behavior/Suicide Attempt	227
Sick Person	1717
Stab/Gunshot Wound/Penetrating Trauma	11
Standby	1
Stroke/CVA	167
Traffic/Transportation Incident	272
Transfer/Interfacility/Palliative Care	336
Traumatic Injury	115
Unconscious/Fainting/Near-Fainting	234
Unknown Problem/Person Down	107
Well Person Check	12

EMS Call Types

Hospital Transports

Atrium Medical Center	10
Children's Medical Center (Main Campus)	19
Dayton Children's South	124
Grandview Medical Center	3
Kettering Medical Center (Main Campus)	1861
Kettering Health Franklin	6
Kettering Health Washington Township	438
Kettering Health Miamisburg	3257
Miami Valley Austin	202
Miami Valley Hospital (Main Campus)	126
Miami Valley South	174
Soin Medical Center	1
VA Medical Center	4
WPAFB Medical Center	1



FIRE SUPPRESSION









FIRE SUPPRESSION

The fire district's priorities for providing fire suppression include life safety, controlling and extinguishment of fire, incident stabilization and property conservation. Members of the fire district are trained and equipped to perform aggressive interior and exterior fire attack when operating in the investigatory, fast attack and command modes. Fire suppression operations are delivered using personnel and apparatus that are strategically located throughout the response jurisdiction. When required or conditions exist that dictate the need for additional resources, automatic or mutual aid is supplied by neighboring communities. Written mutual aid agreements have been established with these agencies.

Based upon community risk assessment and preplanning, the types of fires the district may be called upon to extinguish involve but are not limited to: brush, structural (residential and commercial occupancies), combustible and flammable liquids, electrical, vehicle and other forms of transportation. Since the communities contain major state roads and highways (Routes 725, 741, 175 and 1675), a variety of vehicles travel through our response jurisdiction.



FIRES

TYPE OF OCCUPANCY	NUMBER OF INCIDENTS
Private Dwellings (1 or 2 family), including mobile homes	39
Apartments (3 or more families)	19
Hotels and Motels	2
All Other Residential (dormirtories, boarding houses, tents, etc.)	1
Public Assembly (church, restaurant, clubs, etc.)	3
Schools and Colleges	0
Health Care and Penal Institutions (hospitals, nursing homes, prisons, etc.)	1
Stores and Offices	0
Industry, Utility, Defense, Laboratories, Manufacturing	2
Storage in Structures (barn, vehicle storage garages, general storage, etc.)	6
Other Structures (outbuildings, bridges, etc.)	1
Fires in Highway Vehicles (autos, trucks, buses, etc.)	16
Fires in Other Vehicles (planes, trains, ships, construction or farm vehicles, etc.)	2
Fires outside of Structures with Value Involved, but Not Vehicles (outside storage, crops, timber, etc.)	34
Fires in Brush, Grass, Wildland (exluding crops and timber), with no value involved	24
Fires in Rubbish, Including Dumpsters (outside of structures), with no value involved	12
All Other Fires	4
TOTAL FOR ALL FIRES	166



FIRE ALARMS

Miami Valley Fire District is regularly dispatched for fire alarms. Fire alarms can be commercial or residential. Crews respond to alarms to assess if an emergency is taking place. Crews diagnose the issue and reset alarms when necessary

Alarm Dispatches

Teles elemente feles cell ether	407
False alarm or false call, other	437
Malicious, mischievous false call, other	6
Municipal alarm system, malicious false alarm	2
Central station, malicious false alarm	6
Local alarm system, malicious false alarm	7
System malfunction, other	14
Sprinkler activation due to malfunction	23
Extinguishing system activation due to malfunction	2
Smoke detector activation due to malfunction	57
Heat detector activation due to malfunction	2
Alarm system sounded due to malfunction	105
CO detector activation due to malfunction	16
Unintentional transmission of alarm, other	22
Sprinkler activation, no fire - unintentional	11
Smoke detector activation, no fire - unintentional	126
Detector activation, no fire - unintentional	27
Alarm system activation, no fire - unintentional	132
Carbon monoxide detector activation, no CO	21







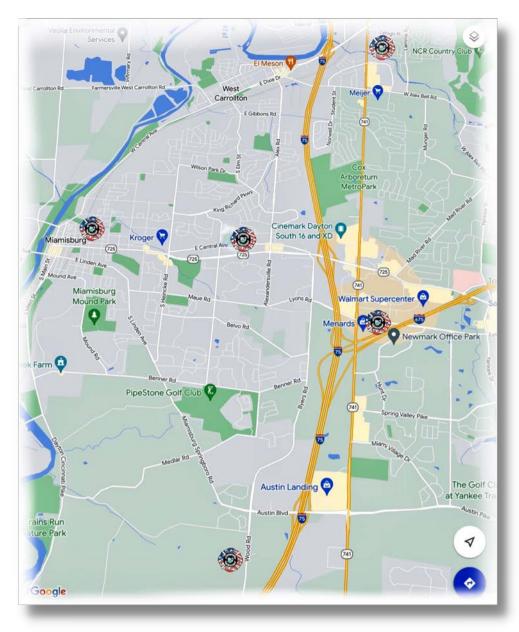




EST. 20





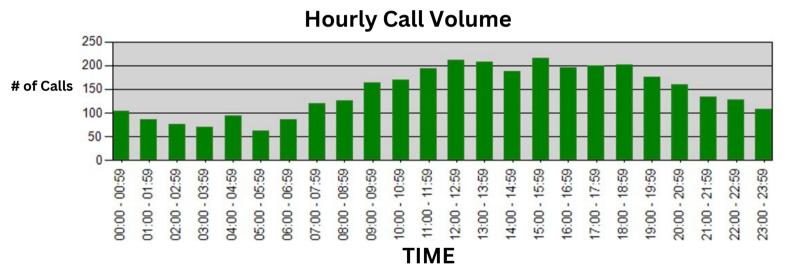


Station 51: 10899 Wood Rd. Station 52: 2710 Lyons Rd. Station 53: 10 N. First St. Station 54: 2135 E. Central Ave. Station 55: 5204 Springboro Pk.





Station 52 2710 Lyons Rd.

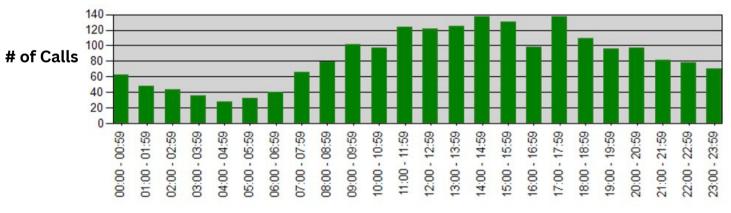




HOUR	# INCIDENTS
00:00 - 00:59	103
01:00 - 01:59	86
02:00 - 02:59	75
03:00 - 03:59	70
04:00 - 04:59	94
05:00 - 05:59	61
06:00 - 06:59	86
07:00 - 07:59	120
08:00 - 08:59	126
09:00 - 09:59	164
10:00 - 10:59	170
11:00 - 11:59	193
12:00 - 12:59	212
13:00 - 13:59	208
14:00 - 14:59	187
15:00 - 15:59	216
16:00 - 16:59	196
17:00 - 17:59	199
18:00 - 18:59	201
19:00 - 19:59	176
20:00 - 20:59	159
21:00 - 21:59	133
22:00 - 22:59	128
23:00 - 23:59	108



Station 53 10 N. First St.



TIME

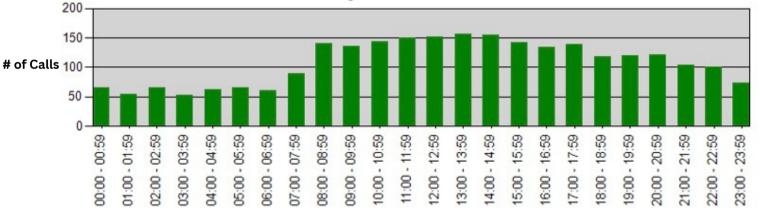


HOUR	# INCIDENTS
00:00 - 00:59	63
01:00 - 01:59	48
02:00 - 02:59	43
03:00 - 03:59	36
04:00 - 04:59	28
05:00 - 05:59	32
06:00 - 06:59	40
07:00 - 07:59	66
08:00 - 08:59	79
09:00 - 09:59	102
10:00 - 10:59	97
11:00 - 11:59	124
12:00 - 12:59	122
13:00 - 13:59	125
14:00 - 14:59	137
15:00 - 15:59	131
16:00 - 16:59	98
17:00 - 17:59	137
18:00 - 18:59	109
19:00 - 19:59	96
20:00 - 20:59	97
21:00 - 21:59	81
22:00 - 22:59	78
23:00 - 23:59	70



Station 54 2135 E. Central Ave.

Hourly Call Volume



TIME

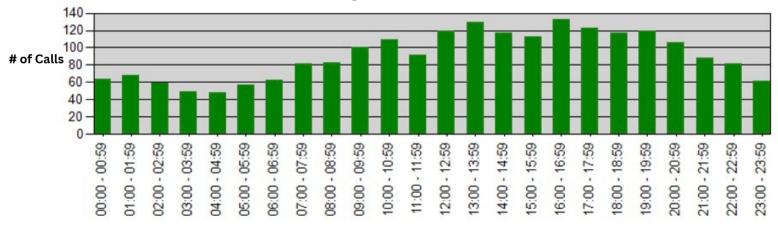


HOUR	# INCIDENTS
00:00 - 00:59	65
01:00 - 01:59	54
02:00 - 02:59	65
03:00 - 03:59	53
04:00 - 04:59	62
05:00 - 05:59	66
06:00 - 06:59	60
07:00 - 07:59	89
08:00 - 08:59	140
09:00 - 09:59	135
10:00 - 10:59	143
11:00 - 11:59	150
12:00 - 12:59	152
13:00 - 13:59	156
14:00 - 14:59	155
15:00 - 15:59	142
16:00 - 16:59	134
17:00 - 17:59	139
18:00 - 18:59	118
19:00 - 19:59	120
20:00 - 20:59	121
21:00 - 21:59	103
22:00 - 22:59	100
23:00 - 23:59	73



Station 55 5204 Springboro Pike

Hourly Call Volume



TIME



HOUR	# INCIDENTS
00:00 - 00:59	64
01:00 - 01:59	68
02:00 - 02:59	59
03:00 - 03:59	49
04:00 - 04:59	48
05:00 - 05:59	57
06:00 - 06:59	62
07:00 - 07:59	82
08:00 - 08:59	83
09:00 - 09:59	101
10:00 - 10:59	110
11:00 - 11:59	92
12:00 - 12:59	120
13:00 - 13:59	130
14:00 - 14:59	117
15:00 - 15:59	113
16:00 - 16:59	133
17:00 - 17:59	123
18:00 - 18:59	117
19:00 - 19:59	120
20:00 - 20:59	106
21:00 - 21:59	88
22:00 - 22:59	81
23:00 - 23:59	61





















Members of the Miami Valley Fire District train continually throughout the year to ready themselves for service to the community. EMS, fire, technical rescue are all trained on throughout the year. Members completed over 5600 hours of training in 2022. MVFD utilizes its numerous instructors within our ranks as well as outside entities such as Premiere, Kettering Health, and Cleveland State University to conduct trainings.





Total Training Hours By Code	
Total Hours for Training Code: ACLS	28:00
Total Hours for Training Code: AERIAL LADDER	117:30
Total Hours for Training Code: BOAT OPERATIONS	40:00
Total Hours for Training Code: BUILDING CONSTRUCTION	42:00
Total Hours for Training Code: CARDIAC	192:30
Total Hours for Training Code: CODE ENFORCEMENT	42:00
Total Hours for Training Code: COMPANY TRAINING	609:40
Total Hours for Training Code: CPR	9:00
Total Hours for Training Code: CVA	5:00
Total Hours for Training Code: DIABETIC	1:00
Total Hours for Training Code: DISTRICT FAMILIARIZATION / BUSINESS WALK THRU	80:55
Total Hours for Training Code: DRIVER / VEHICLE ONLY	81:15
Total Hours for Training Code: DRIVER TRAINING WITH DISTRICT FAMILIARIZATION ONLY	94:40
Total Hours for Training Code: DRUG THERAPY	33:30
Total Hours for Training Code: EMS DOCUMENTATION	109:30
Total Hours for Training Code: EXTRICATION	25:30
Total Hours for Training Code: FIRE BEHAVIOR / BURN PATTERNS	26:00
Total Hours for Training Code: FIRE CODES	79:00
Total Hours for Training Code: FIRE INVESTIGATION	126:30
Total Hours for Training Code: FIRE TACTICS	121:30
Total Hours for Training Code: FIREFIGHTER SAFETY	221:30
Total Hours for Training Code: FORCIBLE ENTRY	34:15
Total Hours for Training Code: GERIATRICS	27:00
Total Hours for Training Code: HAZ/MAT	27:00
Total Hours for Training Code: HOSE	295:00
Total Hours for Training Code: HYDRANT FLOWS & INSEPCTIONS	2:00
Total Hours for Training Code: ICS / IMS	0:00
Total Hours for Training Code: INFECTION CONTROL	4:00
Total Hours for Training Code: INSPECTION (COMPANY / RE-INSPECTION)	73:30
Total Hours for Training Code: LADDERS	80:30
Total Hours for Training Code: LIVE FIRE ATTACK	320:00



Total Hours for Training Code: MEDICAL LEGAL Total Hours for Training Code: NOZZLES		26:00
Total Hours for Training Code: OB / GYN		8:00
Total Hours for Training Code: OFFICER DEVELOPMENT		107:40
Total Hours for Training Code: OTHER		550:40
Total Hours for Training Code: PATIENT CARE		131:45
Total Hours for Training Code: PATIENT TRIAGE		23:30
Total Hours for Training Code: PEDIATRIC		136:15
Total Hours for Training Code: PERSONNEL MANAGEMEN	Т	126:00
Total Hours for Training Code: PRE-PLANS		50:00
Total Hours for Training Code: PUBLIC RELATIONS		20:00
Total Hours for Training Code: PUMPS		112:00
Total Hours for Training Code: RESPIRATORY		172:00
Total Hours for Training Code: ROPES		78:20
Total Hours for Training Code: SAFETY EDUCATION		3:00
Total Hours for Training Code: SAFETY OFFICER		2:00
Total Hours for Training Code: SALVAGE & OVERHAUL		3:30
Total Hours for Training Code: SCBA		36:30
Total Hours for Training Code: SEARCH & RESCUE		133:00
Total Hours for Training Code: SPRINKLER / STANDPIPES		15:00
Total Hours for Training Code: STAFF NOTES		69:20
Total Hours for Training Code: STANDING ORDERS		162:00
Total Hours for Training Code: TOOLS		49:00
Total Hours for Training Code: TRAUMA		306:15
Total Hours for Training Code: TRIAGE		97:30
Total Hours for Training Code: VENTILATION		51:15
Total Hours for Training Code: WATER / ICE RESCUE	s for Training Code: WATER / ICE RESCUE	
Total Hours for Training Code: WATER SUPPLY / NON-RUR	ode: WATER SUPPLY / NON-RURAL	
Total Hours for Training Code: WATER SUPPLY / RURAL	1	2:00
Totals for all selected Training Codes 1/1/2022 - 12/31/2022	77 personnel	5660:05











Fire Prevention Bureau

Miami Valley Fire District's Prevention Bureau consists of Fire Marshal Bob Pugh and Fire Prevention Specialist Chris Amsler. The Fire Prevention Bureau is committed to reducing fire loss, injury, and death caused by fires, and to improving overall safety. The Prevention Bureau employs many strategies to accomplish the district's safety goals. Fire safety Inspections, code enforcement, building plan review, prefire planning, and public education are all components of the prevention program.

On Duty Crews conduct annual business inspections in their response area throughout the year. Members of the district are required to obtain Fire Safety Inspector certification.

Annual Business Inspections	1367	
Fire Safety Plan Reviews	28	
Final Inspections	41	
Fire System Tests	110	
Plans Reviews	14	
Reinspections	356	
Tent Inspection	15	
	<image/>	

EST. 2011

PUBLIC Education

Keeping our community safe is our top priority for the Miami Valley Fire District and public safety is the paramount duty of the firefighters. The Miami Valley Fire District is dedicated to ensuring every city resident is safe at home, at work, and at school. Highlight of this year was in the month of October, when crews taught school-aged children about having an exit plan in case of an emergency. This year we talked to over 2,300 children to relay our very important safety message.

School Visits	43
CPR Classes	8
Fire Extinguisher Classes	4
Station Tours	16



PUBLIC EVENTS





The Miami Valley Fire District is proud to serve the communities of Miamisburg and Miami Township. We take part in as many Public Events as possible. We stand by at sporting events, community events and festivals. Speaking to children, adults, seniors, and the business community as well as our attendance at numerous events helped make our two communities safer places to live, work, shop, do business and attend school. This year we held Open Houses at four of our fire Stations to show the communities where we live and respond to emergencies from.

Sporting Events/Races	15
Festivals	7
Parades	5
Community Events	22
Open Houses	4







DISTRICT HIGHLIGHTS





Personnel Updates New Hires

1/24/2022 Daniel Evans -Career Firefighter/Paramedic 2/10/2022 Brandon Barnett- Fire Chief
2/24/2022 Tyler Cook- Career Firefighter/EMT
3/10/2022 Alex Huels-Career Firefighter/Paramedic
3/10/2022 TJ Gilvin-Career Firefighter/Paramedic
4/14/2022-Amanda Dey-Career Firefighter/EMT
4/14/2022-Brad Niehaus-Career Firefighter/Paramedic
5/24/2022 Ryan Garver-Career Firefighter/Paramedic
6/9/2022 Jerrod Widener-Career Firefighter/Paramedic
9/8/2022 Josh Stubblefield-Career Firefighter/Paramedic
10/20/2022 Seth Carpenter-Career Firefighter/Paramedic
10/20/2022 Matt Clark-Career Firefighter/Paramedic
11/1/2022 Erika Dafler-Career Firefighter/Paramedic
11/21/2022 Nick Sanders- Battalion Chief





Retirements

3/5/2022 FF/PM Matthew Woodgeared 5/2/2022 FF/PM Ken Wilmot 6/2/2022 Lt. Russ Sweet 8/17/2022 FF/PM Zac Ruschau 10/4/2022 FF/PM Josh Thomas



Promotions

5/12/2022 Lieutenant Mike Krapf 5/12/2022 Battalion Chief Mike Renk 9/8/2022 Lieutenant Jordan Samson









Chief Brandon Barnett sworn in as Fire Chief

FF/PM Dave Martin was recognized as the Senior Firefighter for the Miami Valley Fire District





Employees of the Year were recognized for each shift A Shift: FF/PM Brian Scott B Shift: FF/PM Shawn Cline C Shift: Lt Brett Beach

Years of Service Awards were given out to members





FF/PM Chris Amsler -30 Years Lt. Ray Eaton-25 Years Lt. Tim Shafer-25 Years Lt. Neil Risner-20 Years BC. Mike Renk-15 Years FF/PM Brandon Abney -5 Years FF/PM Matt Retino-5 Years Lt. Jordan Samson-5 Years FF/PM Ryne Pugh-5 Years On November 8th the voters approved Issue 9. The 11mil Levy will allow MVFD to continue to provide outstanding service to the citizens we serve for years to come. We appreciate our community's support.



Presented by Chief Barnett

- Reason for the Levy
- Cost to Taxpayers
- Question and Answer

· Plaza ineatre
33 S Main St
Miamisburg
Doors open at 5:30pm

Diaza Theatro

Meeting starts at 6pm

Seating limited to
292 and 4 wheelchairs.





To protect life, property, and serve the citizens of our fire district to the fullest



EST. 20